## **Stack Overflow Enterprise Documentation**



### Enhanced Weekly Dashboard Report

Use—and share—the enhanced Weekly Dashboard Report to track activity on your site.

Document generated 12/06/2024

**PDF VERSION** 

Tags | Reporting | Dashboard |

Applies to: Free Basic Business Enterprise

#### **ADMIN PRIVILEGES REQUIRED**

This documentation is for **Stack Overflow for Teams Enterprise**. Free, Basic, and Business users can access their documentation here. Find your plan.

#### Overview

Stack Overflow for Teams improves collaboration, breaks down silos, and accelerates your organization's latest initiatives. Demonstrating these benefits to key stakeholders at your company, however, can be a challenge. To make it easier to show how your knowledge community helps your company meet its goals, we've enhanced the Weekly Dashboard Report to include the following key insights:

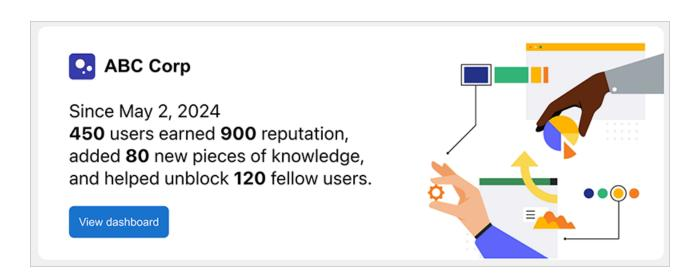
- Emerging topics at your organization
- · Resource coverage for these emerging topics
- Top contributors and subject matter experts
- How your organization is finding answers

By default, your site will email admins the Weekly Dashboard Report. You can also have your site email the Weekly Dashboard Report to any stakeholder in your organization—they don't even have to be Stack Overflow for Teams users.

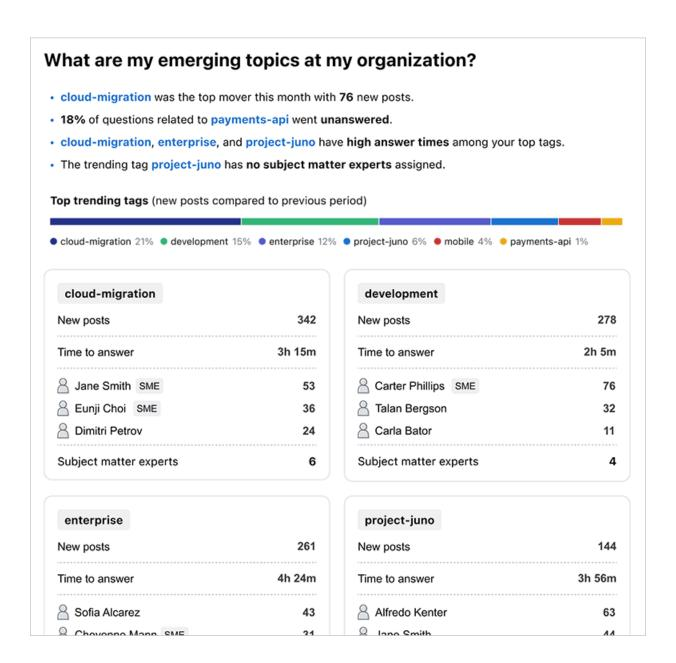
## The report

The enhanced Weekly Dashboard Report has the following four sections.

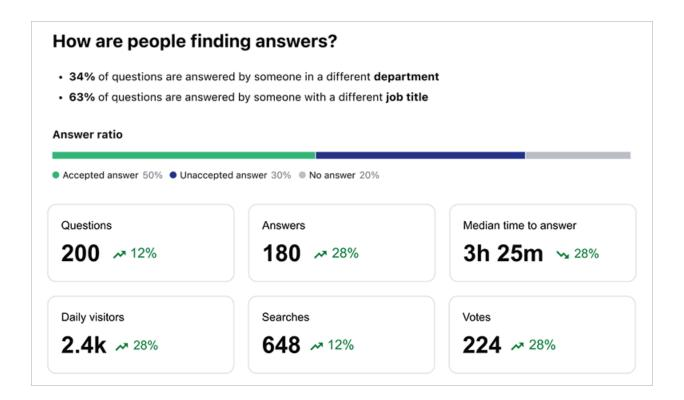
#### Overall usage stats



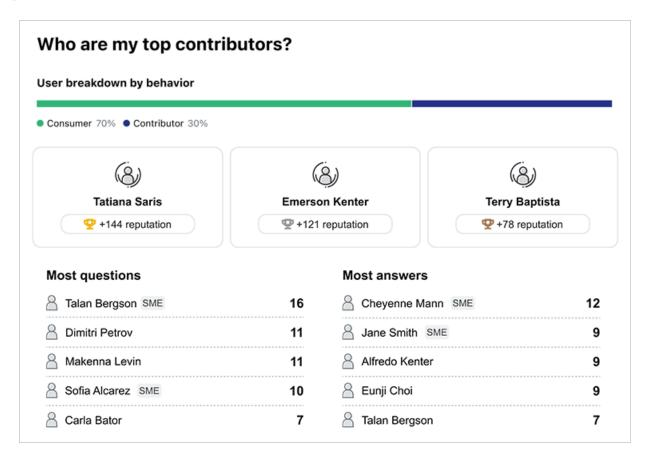
# **Emerging topics**



## **Engagement trends**



#### **Top contributors**



# **Weekly Dashboard Report controls**

Site admins can control the Weekly Dashboard Report by going to **Admin settings** in the left-hand menu, then **Email and notifications**. There you can enable or disable the report, as well as add up to five email addresses that will receive the report. Read more about Engagement Emails and Management.